A guide to going south with British Antarctic Survey





POLAR SCIENCE FOR PLANET EARTH

Director's foreword

Season 2022/23

Welcome to all of you about to go to Antarctica. Whether this is your first time or one of many trips with the British Antarctic Survey, congratulations on being selected to work in this wild but beautiful place. You are a critically important member of our BAS team.

You will be in one of the most amazing places on this planet. I've often said that the word 'awesome' was created for Antarctica because you will find that there are times when you just stand and stare at the scenery and it fills you with awe because of its scale and beauty.

Antarctica is the coldest, windiest, driest and highest continent on planet Earth. It is capped by an ice sheet over four kilometres thick in places. In winter, Antarctica is dark for many months and the sea — the world's stormiest — freezes to cover an area the size of the continent itself.

But all that is changing now. Through observations in the field, in the ocean, and with satellites and autonomous vehicles, scientists can now see changes that show that the increase of ${\rm CO_2}$ and our warming climate is affecting Antarctica. Ice sheets are thinning, ice shelves are melting from below due to warmer ocean waters reaching further under the shelves, and last year the extent of the winter sea ice that froze around the edge of the continent was dramatically reduced.

How will these changes affect the glaciers on land, the animals in the ocean, and the emperor penguins that need sea ice on which to breed? How will changes in Antarctica affect sea levels, ocean circulation and climate across the whole planet?

We all have important work to do. Scientists, operations and support staff in Antarctica and Cambridge, construction teams, and our close collaborators from the UK and across the world all play a vital role in polar research through a wide range of activities.

The strength of any organisation lies in the expertise and enthusiasm of its people. In joining BAS you will be carrying on a tradition of excellence in science and support of world-leading research in one of the most challenging environments on the planet. This handbook will help you make the most of your trip south safely and effectively, both for BAS and for you as an individual. Most importantly, ensure that you and your colleagues are safe at all times.

I wish you fair winds, calm seas, clear skies, good snow, good company and a safe and productive time in Antarctica. You are about to embark on one of the most amazing experiences of your life.

Are you ready?

Professor Dame Jane Francis
Director BAS



Checklist

Medical

This handbook contains a great deal of information, and you cannot be expected to absorb it all immediately. Please carry it with you when you go south as a source of reference. We have created a checklist of the most important things to remember before you leave home.

1 Todacai	. 480
Have you completed medical and dental checks?	6
Have you had the necessary immunisations, and do you have the vaccination certificates?	6
Finance	
Are your financial and administrative affairs in the UK properly arranged?	7
Clothing	
Have you been fitted for your BAS-issue clothing?	9
Cargo	
Have you delivered any cargo for shipping to Cambridge in time for packing dates?	12
Do you have receipts for goods to be re-imported?	9
Communications	
Does your family understand the communications system?	20, 21, 26
Travel	
Do you have your passport (in date to six months after end of tour) and any visas you may need?	7
Do you have your tickets and travel guidance? (Please note this will be sent two weeks before travel)	13
Have you confirmed receipt of flight details?	13
Do you have sufficient money for use en route?	13
If you are travelling on a BAS vessel do you have the original copy of your Personal Survival Techniques (STCW '95) certificate with you?	17
Have you completed any further travel declarations/forms as instructed by the POST team?	13
Biosecurity	
Ensure your personal luggage, clothing and footwear are clean and free of soil, seeds and invertebrates.	8
Other	
Have you obtained any permits needed for your work?	8, 24

Рабе

Contents

Director's foreword

4 Checklist

6 Basic preparations

Health matters

Passports and visas

Financial affairs

Voting

Making a will

Bad news whilst you are away

8 Packing for the Antarctic

What NOT to take to Antarctica

What to take to Antarctica

Unaccompanied personal belongings

13 Travelling to and from Antarctica

How do I get there?

What information can I expect to receive from BAS?

What facilities are available at the Gateway Destinations?

Gateway Destination: The Falkland Islands

Quarantine in gateways

Travelling home from Antarctica

16 Living in Antarctica

Living on ships

Living on stations

Morale and behaviour of staff

Recreation

Living in the field

Time differences

Communications

Family and Friends Liaison

Personal accounts

22 Health and safety and medical issues

Your health and safety

What do we need from you?

A few key terms and definitions in BAS Safety Management

Training

Medical cover

Personal health

Welfare support

24 Environmental protection

26 Communications and media

Sponsorship and endorsement Social media

29 Human Resources policies

- 30 Further information
- 33 Contact information
- 35 BAS offices and research stations

Basic preparations



Health matters

Medical examination – Everyone who travels with BAS to the Antarctic must pass a strict medical examination. The purpose of the medical is to determine whether you are physically and mentally fit for the arduous nature of Antarctic service.

Covid-19 makes the need for travellers to have had a recent Covid vaccine booster very important. Antarctica is a medically austere environment.

It is important to make full declaration of any medical conditions and dental issues in advance of deployment, including any changes since your pre-deployment medical screening."

You are putting yourself and your colleagues at risk if you don't declare pre-exiting conditions.

As the medicals are often completed many months before travelling south, it is vital that you report any subsequent medical problems to the BAS Medical Unit (BASMU) before departure, while in transit or while on BAS ships and stations.

The final decision rests with the Senior Medical Officer at BASMU.

Please refer to the BASMU document 'Medical aspects of living and working in Antarctica' for more information (www.bas.ac.uk/for-staff/polarpredeployment-prep/intro-guidelines- and-forms/ medical-guidelines-and-forms).

Dental check – You must ensure that you have a thorough dental check before leaving the UK and that a letter from your dentist confirming your dental fitness is supplied to BAS. Your own dentist should carry out this check. With worldwide travel restrictions likely to still be in place during the 2022-23 season BAS will likely not be able to return people to station if they have to leave station for dental treatment.

Confidentiality – Medical records are retained by BASMU. BAS does its utmost to maintain the confidentiality of medical information. However, as there may be safety, welfare or operational implications, personnel additional to the medical staff may sometimes be involved.

Immunisation – Prior to departure from the UK, you must be well in date with the following immunisations, which may be freely available from your GP:

- Diphtheria, Tetanus, Pertussis (DTP or Revaxis Polio)
- Meningitis ACWY
- Measles, Mumps, Rubella (MMR)
- Covid-19 vaccination
- Proven by NHS Covid Pass where possible

Please refer to BASMU document 'Immunisation Policy' for more information: www.bas.ac.uk/ for-staff/polar-predeployment-prep/intro-guidelines-and-forms/medical-guidelines-and-forms.

Ensure that you have a record of your immunisations with you when you leave for the Antarctic. A BASMU doctor may wish to see this.

Passports and visas

Please ensure that your passport will be in date, and not beyond 10 years old, throughout your stay in Antarctica plus at least an extra six months after your planned date of return, including time for any subsequent travel.

This is vital. You cannot renew your passport once you have left the UK, nor can you travel on a passport with less than six months' life on it.

We have been advised that those travelling through South Africa must have at least two adjoining pages clear of all immigration stamps for use by South African authorities.

You are responsible for obtaining any necessary visas. UK citizens do not require visas for travel to South Africa, Chile, Uruguay or the Falkland Islands.

Citizens of other countries, and UK citizens travelling elsewhere, should check their visa requirements well in advance of travel.

Financial affairs

Supplementary material will be given at Predeployment Training.

We cannot provide financial advice. To prevent problems and minimise worries for yourself and your family, you should take every step to ensure that your financial arrangements are as well organised as possible. Further details on the tax and NI situation can be obtained from the BAS Personal Accounts Manager.

You should consider giving someone you trust Power of Attorney to enable them to act on your behalf and deal with all matters concerned with your affairs. You need to arrange this via a solicitor. You should inform your bank that you are going to be away.

You may also have to inform insurance companies, particularly with regard to life, health and home insurance policies. This is particularly important for those who will be wintering.

Voting

There are no arrangements for you to vote in general or local elections whilst you are in Antarctica. If you wish to retain your entitlement to a vote the only way to do so is by arranging a 'proxy' vote before you leave the UK. Please contact your District Council for more information.

IT

Ensure BAS accounts are set up before you depart, this is very hard to do once you're south! BAS's IT department can help with this.

Making a will

It is always prudent in terms of personal affairs to have a will in place. You are strongly advised to make a will if you haven't already done so.

Bad news whilst you are away

You should take the opportunity to discuss with your friends and family the possibility that there may be bad news from home whilst you are in the Antarctic.

Whilst we always consider requests to return home for compassionate reasons it will not always be possible within certain timeframes and should not be relied upon.

Packing for the Antarctic



What NOT to take to Antarctica

- Importation of PCBs (polychlorinated biphenyls) and pesticides is banned under the Antarctic Treaty. These materials may persist in the Antarctic environment and damage local wildlife
- Do not use polystyrene chips or similar packing for your equipment; these items are also banned under the Treaty system. Wrap fragile items in clothing or newspaper (not shredded)
- Do not take equipment containing elemental mercury (such as thermometers)

Importing non-sterile soil and non-native species (such as plants, seeds, bulbs and invertebrates) is strictly banned under the Antarctic Treaty. If you require a non-native species for your scientific research or other work you will need to obtain a permit – contact the BAS Environment Office for more details.

Non-native species can be introduced inadvertently to Antarctica on visitors' clothing and in their personal belongings. For example, seeds and spores can get trapped on outer clothing and mud can be imported on boots.

To reduce the risk of non-native species introduction through BAS activities, the Environment Office has developed the BAS 'Biosecurity Regulations' (accessible via https:// www.bas.ac.uk/wp-content/uploads/2021/08/BAS-Biosecurity-Regulations.pdf). Please consult this for further biosecurity information.

Individuals shall not import any of the following into South Georgia or Antarctica:

- Any living plant, animal or micro-organism
- Non-sterile soil or compost
- Any plant propagules (e.g. seeds, bulbs, cuttings) or invertebrate eggs (e.g. brine shrimp or sea monkey eggs)
- Untreated wood where bark remains attached
- · Any perishable foods including fruit, vegetables, cheese, fish or meat

Please ensure that any person that is likely to send gifts or packages to you while in South Georgia or Antarctica is also aware of these restrictions.

Image: Outdoor work clothing is provided by the Clothing Store at BAS Cambridge.

What to take to Antarctica

If you buy anything new to take south, such as a camera or outdoor equipment, you should carry the receipt with you. When you re-import the goods to the UK, the receipt will provide clear evidence that duty has been paid on the goods. There should be no problems re-importing equipment that is clearly well aged.

Antarctic and sub-Antarctic clothing

BAS issues appropriate outdoor and work clothing that is specifically designed for each location, activity and length of tour. A stock of specialist and back up clothing is maintained on each BAS station and vessel.

Clothing is issued from the Clothing Store in Cambridge. You should contact your Line Manager, Principle Investigator or the Clothing Store directly (clothing@bas.ac.uk) to arrange a fitting session well before you deploy to Antarctica

All BAS-issue clothing remains the property of BAS and must be returned at the end of your Antarctic tour. A kitbag and its contents are tracked via the Bill of Lading (BoL) system and you are accountable for it.

BAS does not supply indoor clothing, so take your own. All ships and stations are warm inside. You will require items such as jeans, tracksuit bottoms, shorts, t-shirts, sweatshirts or similar, as well as nightwear, underwear, indoor socks and shoes (crocs are great!).

You may have some time in the Falkland Islands, Punta Arenas or Cape Town without your kitbag, so you should carry some of your own outdoor clothing such as outdoor shoes or boots, trousers, tops, insulated jacket and waterproof jacket for immediate use. Most stations have semi-formal meals or other events on Saturday nights, so you will need at least one set of reasonably smart clothes.

More information on issued clothing can be found in the clothing catalogue on the BAS Ice Flow (Intranet) or speak to your Station Leaders for more specific information.

Glasses

If you wear glasses, ensure that you take at least one spare pair with you. Leave a copy of your prescription with Human Resources so that replacements could be obtained in an emergency. Contact lenses have the advantage that they do not get steamed up or frozen. Note, those who have had laser eye surgery should take plenty of dry eye drops with them.





Images: Top: All outdoor clothing is issued from the BAS Clothing Store in Cambridge and transported south on one of the BAS ships. Bottom: Gentoo penguins coming ashore at Bird Island, South Georgia.

Packing for the Antarctic continued

As part of the clothing issue, BAS will pay an amount towards the purchase of prescription sunglasses if required. These may be obtained by you to a maximum cost of £270. Winterers can claim for two pairs of sunglasses (up to £540). Please contact the Clothing Store Manager for more information (clothing@bas.ac.uk).

Provision of contact lenses and supplies for them is your own responsibility.

Toiletries

We will supply all items necessary for your safety in the Antarctic. High-factor sun cream and lip salve are freely available on ships and stations (although you will have to provide your own when you first arrive in the Falkland Islands/ Chile/Cape Town).

General toiletries are supplied on station – these include soap, shampoo, toothpaste, toothbrushes, floss, razors and shaving foam (but not deodorant or shower gel – please avoid aerosol products). On the ships, these items have to be purchased from the ship's bond.

We advise personnel should purchase their requirement of sanitary products that they are comfortable with and use regularly. Costs can be reclaimed via the expenses system.

Medication

All ships and stations carry stocks of medicines, covering requirements from first aid to emergency treatment. The ships carry various anti-seasickness remedies although it is worth starting such a course just prior to the voyage if you are so disposed. The field rations are nutritionally balanced but many people take vitamin supplements when in the field for longer periods.

The stations are well supplied, but do not have the range of medication available in the UK, and are equipped to deal with emergencies, not ongoing problems. If you are taking regular medication of any kind (including contraceptive pills) you will, as far as possible, need to take sufficient quantities for your tour.

Those who suffer from hay fever due to grass pollen occasionally have a strong response during Tussock Grass pollen season. We recommend that you take a reasonable supply of your own preferred anti-hay-fever medication on your trip south if you are being deployed to KEP, BI or Signy.

If your tour is longer, or there are any problems with this, contact BASMU as soon as possible, and well in advance of your departure date. If you have any concerns at all, please discuss your medication with BASMU well in advance, who will advise or assist in ensuring you have what is needed. To avoid potential problems at Customs, ensure that all medicines are carried in their original containers with labels intact. If you are taking any prescription medicines, or are carrying any controlled drugs, this must be declared on your medical questionnaire and at your medical and should also be advised to the doctor or ship's Master/Station Leader when you join a BAS ship or station.

Photography

Don't panic about the cold, most modern cameras work perfectly well in Antarctica, but be aware that in the winter, extreme low temperatures will dramatically reduce battery performance, so ensure that you have spares. The camera killer is condensation, so take a plastic bag! — more at Pre-deployment Training. Don't underestimate the compact camera. It'll often capture those unforgettable moments simply because it's there in your pocket.

A good camera bag and a few cleaning cloths are a sound investment and think about UV filters on all your lenses, if only for protection. In our world of digital imaging, the one thing people underestimate is just how much storage capacity you need, so take twice as much as you think.

A top tip for digital SLR users: never change lenses with the power on — the powered sensor acts like a vacuum cleaner for dust!





One final point, the BAS image collection relies heavily on photos taken by everyone who goes south, so, to find out more about submitting your pictures or to just get those questions answered, you can email: Pete Bucktrout and/or Jamie Oliver at pictures@bas.ac.uk.

Music, films and books

All stations hold large collections of music, films and books (including e-books). A personal MP3 player with headphones is useful and wintering personnel may wish to take a mini hi-fi system/iPod dock/speakers etc. Remember to take rechargeable batteries (with a charger) for any portable equipment. Musical instruments are popular and concert nights are sometimes organised. Ask for packing advice if you wish to take musical instruments.

Skis and snowboards

There is a selection of skis available on the larger stations, but you may wish to take your own skis or snowboard. Recommendations vary between stations – you should consult your Station Leader as to local preferences before purchasing new equipment.

Appropriate protective equipment should always be used when skiing or snowboarding, and all skis must have releasable bindings and be set up by a qualified person before use. All downhill skiing while deployed with BAS requires a helmet. These are available on station but you may wish to take your own. Please consult the Operations Group if you intend to hand carry your skis.

Other items

The Antarctic is hard on watches. You should take at least two watches - inexpensive digital watches are quite adequate. Spare straps and batteries are also useful. A watch with an alarm is recommended. You may consider taking items such as binoculars, a hair dryer, alarm clock, etc. but avoid power hungry items as generator capacity on the stations is limited.

Unaccompanied personal belongings

P-Boxes (applies to wintering staff only)

Winterers may consign personal belongings as manifested cargo (that is, cargo officially declared to Customs) on a BAS vessel, for delivery to their wintering station. This cargo will not be available until the ship arrives at your station, which may

Packing for the Antarctic continued

be some time after your own arrival. It is not accessible whilst onboard ship.

Space on stations is extremely limited – you should therefore give careful thought to your requirements and not pack more equipment than is completely necessary.

All wintering personnel will be issued by Supply Chain Logistics (SCL), a box 75 × 38 × 41 cm in which to pack breakable items and a soft kitbag for clothing. These containers will remain the property of BAS and will be retained when your possessions reach Cambridge at the end of your tour. In addition you may consign a bag containing skis and/or a snowboard.

Personal boxes must NOT contain any perishables, fireworks, aerosols, batteries etc. and liquids such as shower gel or shampoo should be securely sealed in leak-proof packaging. As a guide, any material that has an orange warning label on the original packaging is hazardous and may not be transported. As the cargo is shipped through the tropics, heat-sensitive material should not be shipped, but rather hand-carried south. Ensure all packed boxes comply with BAS biosecurity requirements (see page 8).

Cargo packing dates vary according to vessel itineraries; Supply Chain Logistics (SCL) (kani@bas.ac.uk) will make contact to advise routings and precise dates.

You should deliver your personal possessions to the BAS SCL warehouse by the date advised by Supply Chain Logistics. All boxes must be accompanied by a full list of contents and be clearly labelled with your name and station. An electronic copy of the contents will also be required.

Unmanifested cargo will not be accepted onboard vessel.

Scientific cargo

All scientific cargo must be delivered to the SCL warehouse by the published packing date unless specific arrangements have been made in advance with Supply Chain Logistics. All cargo must comply with BAS biosecurity regulations (see page 8).

All cargo must be accompanied by a cargo packing note giving a full description of cargo, including hazard information and stowage conditions if appropriate.

Cargo will not be accessible onboard ship unless it has been exceptionally designated as 'Wanted on Voyage' and approved as such by Operations Supply Chain Logistics in advance.

Scientific cargo is only transported by air to Rothera or Halley on an exceptional basis, and must first be approved by the Operations Teams. You should contact the Operations Manager by the middle of July for authority if you think you might have an exceptional justification to ship cargo by air.

Further details concerning cargo movements are included in the Supply Chain Logistics Shipping Guide and individual station Visitors' Guides.

Northbound cargo

Your station leader, or if at Rothera, the Station Logistics Manager, will supply you with more information regarding northbound cargo for return from Antarctica. Essentially the same procedures apply as for southbound cargo. Your possessions should fit into one of the supplied cargo containers as described above.

Travelling to and from Antarctica





How do I get there?

Most people traveling to Antarctica will transit through the Falkland Islands, Punta Arenas or Cape Town (Halley only). These are known as the Gateway Destinations.

BAS organises transport from BAS Cambridge to the departure airport. If you do not wish to use this transport you will need to make your own arrangements to get to the airport; you may then reclaim reasonable expenses incurred depending on your funding arrangements. Please note we cannot refund internal UK flight costs.

BAS will arrange all of your travel from the UK airport onwards, as well as any accommodation and transfers required during your journey.

What information can I expect to receive from BAS?

Approximately two weeks before your planned departure date you will receive your travel details and confirmations from the Polar Operations Support Team.

This will either be a commercial flight departing from London Heathrow, or an MOD flight departing from RAF Brize Norton, dependending on your Gateway Destination.

Alongside information given at PDT, this email will contain important information about any extra travel forms to fill in or requirements that must be met. Please read this email thoroughly, if not all requirements are met then you may have issues whilst travelling.

What facilities are available at the Gateway Destinations?

You will be met at the airport and transferred to your accommodation.

If you are accommodated at any Gateway Destination onboard a BAS ship, all your meals will be provided onboard.

For more information please refer to the Gateway Guidance Notes: www.bas.ac.uk/for-staff/polar-predeployment-prep/intro-guidelines-and-forms. Current Gateway information will also be sent out with your travel details two weeks before you depart.

Travelling to and from Antarctica continued

Gateway Destination: The Falkland Islands (FI)

The BAS office in Stanley will arrange and pay for your transfers and accommodation in Fl.

Your accommodation will be booked full board wherever possible. If booked into bed and breakfast accommodation you may eat lunch and dinner elsewhere. Reimbursement for lunches and dinners will be based on actual costs. You must keep receipts in order to make a claim. For information on T&S rates please visit https://www.gov.uk/guidance/expenses-rates-for-employees-travelling-outside-the-uk.

Gateway Destination: Cape Town

The BAS-appointed agent in Cape Town will arrange and pay for your transfers and accommodation in Cape Town. This will be provided on a full board basis wherever possible.

Gateway Destination: Punta Arenas

The BAS-appointed agent, Agunsa, will arrange and pay for your transfers and accommodation in Punta Arenas; this is provided on a B&B basis. Reimbursement for lunches and dinners will be based on actual costs. You must keep receipts in order to make a claim. For information on T&S rates please visit https://www.gov.uk/guidance/expenses-rates-for-employees-travelling-outside-the-uk.

How will I travel onwards from the Gateway Destination?

You can normally expect at least one night's accommodation at your Gateway Destination before departing for Antarctica. However, due to the unpredictable nature of the weather in Antarctica, last-minute changes can occur:

Those traveling to/from Rothera can be routed either by air or sea. Those traveling to Halley will travel by air. All other BAS personnel will normally travel to/from their Antarctic destination by sea.

If you are traveling by ship on any leg of your journey you will be required to complete a Personal Survival Techniques (SST/STCW'95) course prior to your departure. You MUST carry the original certificate with you onboard the vessel.

Travelling home from Antarctica


Your northbound travel arrangements will be distributed by the station/ship at the end of your stay in Antarctica.

Travelling to and from Antarctica continued



Image: Routes taken by BAS ships and aircraft to the Polar Regions.

Living in Antarctica



Living on ships

You may travel on RRS Sir David Attenborough (SDA) either in transit to or from a station. or as part of a science cruise. In 2021, we are planning for personnel to travel from the UK to Antarctica by ship. Shortly after joining the ship, you will be given a briefing on the ship's layout, safety, security and emergency procedures and the plans for the coming work period.

Please read the booklet that is in your cabin as soon as you join the ship. This will tell you everything you need to know about safety and the ship's routine. This booklet is also available on the SDA webpage: https://www.bas.ac.uk/ wp-content/uploads/2021/07/SDA-Cabin-Safety-Information-Booklet.pdf

The Master has overall authority onboard. Any of the ship's crew will be pleased to explain the operation of the ship and the routines. It is possible to visit the Bridge and Engine Room in small groups after first obtaining permission. Otherwise, you must not enter restricted areas. All non-crew members on the ships are designated as Special Purpose Personnel (SPP). This means legally you are a mariner, with a job to do on the ship. Therefore whilst in transit, (unless you are currently working on scientific data collection/support – see Science Cruises) you may be required to provide galley and general assistance.

Someone is always sleeping, so please keep noise to a minimum in accommodation spaces at all times.

Staff should expect to share cabins. You will be expected to keep your own cabin, working and living areas clean and tidy.

Seasickness remedies are available from the ship's doctor. Ask whether any have side effects, e.g. drowsiness, in which case you may be limited in what you do while taking them.

The SDA has a gym and sauna for general use and carries a selection of books and games to pass the time. There is also television with limited channels. If you are travelling for more than a few days, you are advised to take some leisure items with you, especially your own choice of reading. If you have an electronic book

Image: Deployment of the benthic sledge from RRS James Clark Ross on a snowy morning in Marguerite Bay, Antarctica.

like a Kindle, iPad or laptop, download your books, movies or music before you leave home.

People can get dehydrated on ships; you should drink plenty of water and may wish to take a skin moisturising cream. Soft drinks are available from the ship's bar. The ship's Bond (shop) sells toiletries and souvenirs using a cashless system. You will not require money whilst onboard.

Science cruises

Science cruises typically last two-to-six weeks. Scientific work on ship during the cruise frequently continues 24-hours-a-day, seven-days-a-week, with personnel working 12-hour shifts. A Principal Scientist (PS) for the cruise will assume responsibility for cruise personnel. He or she will nominate watch leaders for each shift who will co-ordinate requests between the science and ship operations teams.

All personnel must have completed a Personal Survival Techniques (STCW 95/STCW 2010) course to sail on the SDA. You are required to send a copy of the certificate to BAS. The original certificate must be taken with you to the ship. BAS Cambridge staff will need to organise this training for themselves, and the Polar Ops Support Team will organise for all AFP staff.

Safety shoes and a helmet must always be worn whilst working on deck. Additional personal protective equipment (PPE) must be worn as appropriate. For health and safety reasons, flip-flops are only permitted for use within cabins.

Ships' laboratories are usually shared by different projects. It is important for everyone to be considerate of other users and work in a tidy manner. All laboratory regulations and guidelines apply as they do in the UK. However there are extra risks in ship laboratories and the ship-specific Laboratory Code of Practice and Cruise Risk Assessments should be thoroughly read before undertaking any laboratory work onboard. The Code of Practice and the Risk Assessments for the cruise are available in the ships' laboratories.

Internet

The bandwidth on the SDA is very limited, you should not expect to surf the web as you might at home. WhatsApp can be accessed onboard the vessel





Living in Antarctica continued

Living on stations

Each station has a Station Leader (SL) who is present each summer and has overall authority on the station. A Winter Station Leader (WSL) is appointed as the deputy and will act as the SL's representative during the winter.

Accommodation and work routines vary between the BAS stations. When you first arrive on station you will be given an introduction and tour of the facilities. Incoming personnel are provided with training before they are allowed to undertake field activities or use boats or vehicles. This training builds on that received over the preceding summer, including at the Antarctic Pre-deployment Training Course and/ or Winter Teams Training Week.

Technical and support staff generally work a structured five or six-day week, whereas science and operational staff may work different hours as projects or workloads require. There are times, for example when discharging cargo, when personnel may be required to work shifts to ensure efficient operations. However, it is intended that there should be adequate time in each week for personnel to undertake recreational and social activities. It is important that everyone is aware that their leisure hours may not coincide with those of personnel working on other projects. Do not get upset if others are playing whilst you are working.

Staff should expect to share accommodation on stations. At Rothera and Halley meals are normally provided by professional chefs, but at other stations all personnel take turns to cook.

Vegetarian and vegan food is available on all stations. There are communal tasks to be undertaken at all BAS stations. The tasks differ from station to station, however you will be expected to take part in domestic duties on a rota basis. These tasks include washing up, dealing with waste and general cleaning (especially at the weekly 'scrub-out'). You may also be required to assist in other duties such as station maintenance, cargo handling, staffing of

field huts, acting as night watch and assisting with flying operations. BAS has always believed that everybody who lives on a station should take equal responsibility for its daily maintenance.

In addition, staff will probably be co-opted into some science support work at some point in their tour. This could include depot work, field flying support, boating/fieldwork support, as well as direct science support tasks.

Each station runs its own bar facilities with a limited supply of alcoholic drinks. The particular system will be explained to you on arrival, but all operate on some variation of either the 'tick sheet' or pre-supply systems, with payment deducted from your personal account. You should not take personal supplies of alcohol onto the station. Please read and observe the Staff Notice giving BAS policy on alcohol and drugs.

Other purchases (such as postcards etc.) can also be made through your personal account. You will not require money on station.

All stations operate a policy of no smoking within station buildings.

All ships and stations supply UK-standard 230V 50Hz AC power through standard British three-pin sockets and are equipped with ample computers for personal or work-related use. All stations operate an energy conservation plan to reduce fuel use.

All your electrical equipment must be PAT tested before you use it on station. This can be done on arrival but it will save you time if you get it tested beforehand. The electrician will endeavour to get your equipment back to you as soon as possible but please don't expect an immediate turnaround. If you need to use anything straight away, get it tested before you arrive.

As on ships, there are washing machines and dryers at the stations. Washing powder is provided.





Morale and behaviour of staff

Maintaining morale depends on all team members being considerate, friendly and productive. It is recognised that working and living closely together can be challenging at times but it is important to always interact and behave responsibly, respectfully and professionally. Before deploying you will have been provided with A UK Polar Community Guide to Inclusive Behaviours and asked to sign the Code of Conduct outlining expectations. Whilst majority of staff and visitors have a fantastic experience there can sometimes be conflict or unwelcome behaviour. We encourage everyone to speak up at the earliest opportunity via either line management, HR or other contacts provided so that support can be provided and appropriate action taken.

Recreation

There are many opportunities to learn and take part in recreational activities in Antarctica, particularly for those people staying on BAS stations. However, it is important that you understand that BAS has a 24-hours-a-day duty of care towards you whilst you are living in Antarctica. This applies whether you are a member of the BAS staff, a contractor or a visitor from another research centre. Therefore, it is necessary for BAS to take the same approach to recreational activities as it does to the work programme. You will not have the same freedom to go and do whatever you like in your 'time off' as you would in the UK.

We have established sets of regulations and undertaken risk assessments for recreational activities and those wishing to take part must follow these. Most of these are common sense and are no different to the precautions that you would take in the UK. If in any doubt, you should consult your Station Leader who will ensure that you have the advice, information and safety equipment that you require.

Living in the field

This section is primarily aimed at those personnel who will be living and working off station for extended periods. BAS employs field safety specialists (Field Guides) to ensure that off station activities are carried out safely and efficiently.

The majority of fieldwork is undertaken using tents but small field huts are used at some locations. It may be necessary to

Images:Top: King Edward Point Research Station, South Georgia, with the abandoned Grytviken whaling station in the foreground.

Bottom: Ice and rock climbing are popular recreational activities at Rothera Research Station.

Living in Antarctica continued

share with a member of the opposite sex and if this is likely to cause problems it should be raised in advance.

Food comes in the form of expedition style rations and these provide around 3,500 kilocalories per person, per day.

Input into the field is usually by Twin Otter aircraft, but may be by ship for northern peninsula or island projects.

Poor weather can result in several days being spent in the tent, known as 'lie up'. Books, games and media storage devices with speakers/ headphones help to pass the time. Charging will generally be using a solar panel or a small generator. Some projects may only be provided with a solar panel for charging comms equipment, so power requirements should be considered in advance of deployment.

Fieldwork advice

- Plans can change at short notice due to weather or operational constraints. The more flexible your approach, the more you will achieve
- Be prepared to use any time of day to get the project completed. Don't waste good weather
- Your Field Guide may rule that travel or work is unsafe at any time. The safety of personnel and equipment will take precedence over project completion
- You may not get on with your work colleagues all of the time. Patience and tolerance are just some of the essential qualities required for living and working in the Antarctic

Communication in the field

Field parties have a daily radio sched back to base using HF (high frequency) radio. Iridium satellite phones are used as a backup to HF radio and for data transfer. HF is the preferred method of communication.

The Iridium phone can be used for personal calls and these must be paid for by the individual. Iridium phone account cards are available from

the station ICT Engineer and these should be acquired prior to deployment into the field.

Limited work and personal emails can be sent from the field but these should be kept to a minimum and limited to text only, it is not possible to send attachments to/from field email accounts. To ensure the correct equipment is available, any requests for data use in the field should be made well in advance of deployment in agreement with the Field Operations department. More information on comms matters will be given on station prior to deployment.

Time differences

During the Antarctic summer, Halley and Rothera are three hours behind GMT (as are the Falkland Islands), KEP and Signy are two hours behind and Bird Island is on GMT. Other conventions apply in winter months.

Communications

Post

Each station is able to receive and send normal post during the southern summer. Please note that the opportunities for doing so are infrequent and if you are going to Antarctica for a short time you may get home before the post arrives. Ships' personnel may send post when the ship is in port.

Stations use either British Antarctic Territory or South Georgia and South Sandwich Islands stamps, which are available on station. Post is taken out on the first available ship or aircraft and dispatched, normally through the Falkland Islands. Postal rates for letters, postcards and parcels are available on station.

Anyone with an interest in stamp collecting will have the opportunity to buy the wide selection of stamps and first day covers available at the stations and from the places through which you transit.

Your contacts will be sent ships' itineraries and contact addresses to enable them to send mail





for personnel onboard or for transfer to stations. All letters and small packages should be sent via airmail. However, the route may be tortuous and post may be delivered out of sequence. Parcels will normally be treated as surface mail and may take many weeks to arrive. If you are deploying to Halley, your post should be sent to BAS Cambridge to be forwarded under BAS arrangements.

Family and Friends Liaison

BAS has a 24-hour responsibility for personnel in the Antarctic. Your contacts can call Human Resources at any time. Outside office hours there is always a member of Human Resources on call via BAS Reception (01223 221400). Both personnel in the Antarctic and their contacts will be dealt with sympathetically and confidentially at all times.

Your contacts' details are taken from your personal details form. Please ensure that you complete all the information that is requested on this form and remember to tell Human Resources if any details change.

Personal accounts

Supplementary material will be given at Pre- deployment Training.

There are no banking facilities on the ships or stations. Instead, Personal Accounts are provided for all personnel to cover any expenditure incurred whilst south. It is therefore important that you make sure that you have completed a Personal Account Undertaking before leaving.

Each person travelling south will have an account set up for them. Any purchases made at the station or on a ship will be put against this account. For BAS employees and AEP staff, each month's expenditure will be deducted from your salary the following month. For visitors, you are required to register card details with WorldPay in order for us to take payment of your account balance at the end of your time in the Antarctic. The WorldPay system is used to take all payments of personal account balances for those people not employed by BAS. All visitors and AEP staff are required to register card details with WorldPay prior to travelling to the Antarctic. For AEP staff these details will only be used should there be a remaining account balance at the end of your employment which cannot be deducted from your salary. Statements of your account are sent out before any payments are taken.

Images: Top: BAS Twin Otter aircraft at a remote Antarctic field depot. Bottom: Signy Research Station, Signy Island.

Health and safety and medical issues

Your health and safety

Think Safe. Do Safe. Be Safe.

Your safety is our first priority. We are committed to providing you with a safe and healthy stay in Antarctica. But how do we achieve this? The Antarctic environment is not one we can control, so our focus has to be 'safe people' with the right skills, experience and equipment, making the right decisions at the right time. If you 'think' safe and 'do' safe, then you and your colleagues are more likely to 'be' safe.

What do we need from you?

BAS needs you to take a positive and proactive attitude to your and your colleagues' health and safety. We need you to understand your responsibilities and how to work professionally and to your best ability at all times. To act in a manner that ensures the continued health and safety of yourself and others.

BAS has a 24/7 duty of care when you are deployed south, as a result safety goes beyond the normal workplace limits and includes all recreational activities. Key messages to take south with you:

- · Be an effective team member
- Be self-disciplined, work within accepted limits and procedures
- Be adaptable to changing circumstances
- Be vigilant for your own safety and that of others, speak up if concerned
- Be mindful, recognise your own abilities and limitations
- Take responsibility for your personal health, e.g. wear sun cream, take regular exercise and use the recreational opportunities available, drink responsibly and never whilst on duty
- Report all injuries and near misses to the BAS reporting system, and anything you feel is unsafe to your supervisor or the Station Leader
- · Look after your colleagues, be a buddy and keep a look out for them. Mental health and safety is especially essential in Antarctica

A few key terms and definitions in **BAS Safety Management**

Risk Assessment

A management tool and method of identifying hazards, quantifying risks, planning safety controls and setting actions for improvement to reduce the likelihood and severity of injuries.

Safe Operating Procedures (SOP)

A formally-documented step-by-step guide to ensure more complex work activities are carried out safely and efficiently; often a SOP will be in place for higher-risk activities.

Control of Substances Hazardous to Health (COSHH) Assessment

A risk assessment to control substances which are hazardous to health, to reduce risk of harm to as low as reasonably practicable. Typical controls are substituting the substance for something less hazardous, isolating the hazard, using fume cupboards, practicing good hygiene, training, instructions and then PPE.

Accident, Incident, Near Miss and Environment (AINME)/Incident Reporting (Maximo)

The BAS online reporting tool. All staff and visitors are required to report injuries, near misses and environmental incidents. You will find the BAS AINME/Incidents system on the BAS Ice Flow (Intranet).

Health & Safety online

You will find current BAS-wide health and safety information on the BAS Intranet (Ice Flow) and the Maximo procedures database. You can ask to update information or make suggestions via the Maximo change request module.

Personal Protective Equipment (PPE)

A term used for equipment you generally wear or attach yourself to, to offer some form of safety protection. Hard hats to sun hats, mukluks/ baffin boots to toe-protection footwear all come under this category, including polar clothing.





Welfare support

During your deployment it is completely normal to find adapting to station or ship life challenging, or to experience lows. It is important to share concerns and look out for each other. In addition to more experienced colleagues on station we offer specific welfare support from Cambridge via the HR Project Officer or Local Welfare Officers.

The service is completely confidential and Local Welfare Officers are trained to listen, acknowledge and aim to understand the concern from your perspective. They do not give advice, impose opinions, or tell people what to do.

Your contacts are Ali Teague (alag@bas.ac.uk) in BAS, UKRI Welfare Adviser, Greg Pirt (greg. pirt@ukri.org) or you can email (welfare.support@ukri.org).

Training

All personnel travelling south require training in order to work safely. You MUST attend the appropriate Antarctic Predeployment Training Course and first-aid training.

Job-specific training can take place as soon as your contract starts, prior to PDT and after. You may also be required to undertake further training, onboard ship or at the station.

Training is an ongoing process, even for those with extensive polar experience. Repeating courses or undertaking refresher training is all part of the training schedule to ensure all persons are kept up-to-date and to maintain their skills.

Medical cover

In order to provide a high standard of medical care for people in the Antarctic, BASMU deploy doctors and military medical staff to Antarctica. Where BASMU staff are not deployed on station some team members are trained to an advanced first aid standard. RRS SDA, Rothera, KEP and Halley all have small surgeries from which medical support is provided. A military medic will be serving at Signy for the 2022/23 season.

All stations have extensive first aid/medical supplies and are supported through 24/7 cover via telemedicine link.

The medical service in the Antarctic is limited by the availability of staff and facilities. The doctors undergo extensive special training before deployment, but there are no specialist hospital facilities or Intensive Care Units, and only limited surgical facilities. Circumstances may arise where conditions cannot be treated on station. Evacuation will be undertaken where possible, but this will be dependent upon the time of year, weather and logistic capability.

Personal health

Antarctica is, in general, a clean, healthy environment. However, the prevailing conditions do expose personnel to a number of hazards with which they may not be familiar. These can lead to medical problems, but are avoidable if proper precautions are taken. They include:

- Hypothermia
- Non-freezing cold injury
- Sunburn and snow blindness
- Dehydration
- · Carbon monoxide poisoning

Further information on all of the above, and other conditions, will be available in the BASMU first aid manual.

Image: Ice climbing on the Brunt Ice Shelf.

Environmental protection

It is a priority for BAS to minimise our effect on the environment. We aim to achieve the highest standards for our own environmental performance, set a good example to our peers and lead on Antarctic environmental policy issues.

All of our activities are assessed for their potential impact before they are allowed to proceed. You are responsible for meeting the requirements of your Environmental Impact Assessment and ensuring you have any permit necessary for your research - contact BAS Environment Office for more details.

There are many day-to-day measures that all personnel need to take to minimise their own impact on the environment of Antarctica and South Georgia.

Waste management

See Waste Management Handbook (available here: https://www.bas.ac.uk/wp-content/ uploads/2021/10/Waste-Management-Handbook. pdf).

Everybody is responsible for minimising the quantity of waste they produce, and for the proper disposal of their own waste. Before departing for Antarctica, remove as much packaging as possible (e.g. cardboard or plastic packaging from toiletries etc.). Where practicable, use rechargeable batteries.

Do not drop litter, including tea-bags and cigarette ends, on land or over the side of ships. Open burning or burying of waste is prohibited. Particular attention must be paid to the correct packaging and labelling of hazardous waste.

Soon after arriving on ship or station you will be given a tour of the facility and the waste management system will be explained in more detail. Details of waste disposal procedures are given in the BAS Waste Management Handbook and should be followed closely.

Protect Antarctic wildlife

- Do not feed, handle or disturb birds or seals. or approach too closely for photographs (stay at least 5m from wildlife). Walk slowly around them and remain quiet
- Do not use vehicles, boats, or aircraft in a way that will disturb wildlife
- Do not collect samples of biological or geological origin (including plants, eggs, bones, antlers, rocks, meteorites, fossils) unless you have been granted a permit to do so for scientific purposes. There is to be strictly no collecting of any plant, animal or geological material as part of presents, craft projects or other non-scientific purposes
- Do not walk or drive over extensive areas of moss or lichen
- Do not bring non-native animals, plants or seeds to Antarctica (see page 8)
- Prevent light pollution switch off external lights and close blinds

Respect protected areas

- Know the location of protected areas and any restrictions on entry into them
- If you are permitted to enter a protected area, carry the permit and management plan with you, and pay particular attention to the conditions of the permit
- Do not remove, destroy or damage Historic Sites or Monuments or the artefacts within them
- Do not build cairns

Prevent pollution

- If involved in refuelling activities, follow the established procedures. Never leave refuelling unattended. Report any spills immediately to the Station Leader
- Do not pollute lakes or water courses (this includes urinating!)
- Do not paint or engrave names or graffiti on rocks, buildings or other structures





- Do not flush anything (other than pee, poo and loo roll) down the toilets on stations or ships
- Sanitary waste should be disposed of in the same way as clinical waste. Arrangements vary between the ship and stations, specific information on each will be provided
- Take only environmentally benign toiletries no microplastics in scrubs or toothpastes, avoid harsh chemicals

Reduce energy use

Everybody on station can assist in minimising the quantity of fuel used and the related carbon emissions produced:

- Switch off all lights, computers and other equipment when not in use
- Unplug chargers when not in use and use USB chargers linked to computers wherever possible
- Unplug laptop power packs when not in use
- Do not bring non-essential energy-using equipment to stations
- Use the radiators' valves (TRVs) to control the temperature
 of the room you are in. A recommended bedroom
 temperature would be at setting 2 (18°C) while a
 recommended living room temperature would be at setting
 3 (20°C). Make sure the radiators and radiator valves are
 not blocked or covered by furniture or clothes
- Remember to turn down the radiator valve when leaving the room or turn it off completely when opening the window
- Special attention needs to be given to workshops with electric heaters. Do not leave electric heaters on when there is no need. Check fridge and freezer temperatures for overcooling
- Only take brief showers (3-4 minutes) don't leave taps running, only wash full loads of clothing and use tumble dryers only when necessary, i.e. when no drying space is available. Please report any leaks you see, no matter how small
- Avoid unnecessary journeys in vehicles (skidoos and gators)

Fresh water production, hot water generation and waste water treatment are a significant use of energy on stations.

These may seem like small measures, but with everyone working together these steps can soon add up to significantly large energy, carbon and cost savings.

Communications and media

Recognising the crucial role that media and social media play in shaping public attitudes to science, BAS runs a well-established media relations programme that in some seasons includes visits to Antarctica. All media and social media relations are coordinated through the Communications Team. If journalists contact you directly please refer them to the BAS Press Office in the first instance.

The Press Office will brief you and help you prepare for interviews. Your first point of contact should be press@bas.ac.uk, whoever is on call will respond. Alternative contacts are Athena Dinar (amdi@bas.ac.uk), Livia Oldland (livand@bas.ac.uk) and Kathleen Maclean (katmac@bas.ac.uk).

BAS has an educational programme which is coordinated through the Communications Team. We would encourage any support for schools or educational activities during your time with BAS and ask that you contact us with any details so we can offer our experience and support and keep an accurate record of BAS staff involvement. Contact schools@bas.ac.uk, Kim Quince is the primary contact.

Web diaries, blogs and social networking websites

The availability of 24-hour internet access has given Antarctic staff the opportunity to keep in touch with families and friends and to reach out to the global online community via social media. Whilst this is a great way to communicate what BAS does through the personal experiences of our staff, there can be pitfalls for 'authors'. Please seek advice from your Station Leader or the Press Office.

Sponsorship and endorsement

It is important to be aware that sponsorship and product endorsement is a potentially sensitive area. There are Government guidelines that must be strictly followed. Sponsorship comes in many forms – from the support of media or educational campaigns (either financial or 'in

kind') to practical help from partnerships. For example, companies often offer free supplies or equipment in exchange for publicity. Suppliers of goods or equipment purchased by BAS often seek to publicise their products in the trade press. The Press Office must approve all text written by these companies to ensure propriety and avoid direct endorsement of products. Individual members of staff must not seek sponsorship, product endorsement or offer public relations opportunities without first consulting their Line Manager and the Head of Communications.

Social media

Guiding principles for personal use of social media

BAS recognises that many members of staff use personal social media accounts to communicate and share stories about their work and their Antarctic/Arctic experiences with families and friends, and professional networks. The principles covering the use of social media by BAS (UKRI-NERC) employees in both an official and personal capacity are the same as those that apply for any other media.

Top 10 compliance principles

- Confidential work-related information

 ensure that no information is made
 available that could provide a person with unauthorised access to BAS/UKRI-NERC
- Privileged information or confidential material – posting of this type of content is not acceptable. For example, scientific conclusions that have not yet been peerreviewed, details of operational activities/ incidents, medical evacuations, content captured using BAS equipment
- 3. Sensitive corporate/operational/
 commercial information posting of this
 type of content is not acceptable. For
 example, images of people working with
 animals that could be misinterpreted as





- being unethical, major infrastructure projects that could be misinterpreted as being environmentally damaging. If you are not sure, check with BAS Communications Team
- 4. Local policies/guidance always comply with UKRI-NERC and BAS policies, as well as national and international legislation
- Major science or modernisation projects are frequently the subject of a collaborative media campaigns that have key communication milestones and messages. Do not post images of these types of projects without first checking with the BAS Communications Team
- 6. BAS's computing facilities/photographic equipment
 must not be used to distribute material which might
 reasonably cause offence or which would be considered
 socially unacceptable or embarrassing to others
- 7. Speaking on behalf of the organisation unless authorised to do so, staff must not give the impression that they are speaking on behalf of the organisation in personal blogs/ social media posts. You should make it clear that your views are personal. Phrases such as "I am a member of staff of... but I am expressing my own personal views" should be used
- 8. Complaints about your employer or colleagues through blogs, websites or social media is not an appropriate way to comment on organisational policy (If you have a grievance or complaint you should contact your Line Manager or HR)
- Media if media/journalists contact you about a post get in touch with the BAS Press Office immediately. We will provide you with guidance, support and, if appropriate, give you authorisation to respond
- Accuracy Check the accuracy and sensitivity of your social media posts

Top six best practice tips to remember

 Manage your privacy settings – without these, more than your family and friends can see your personal social media posts. Journalists and 'news aggregator' sites regularly trawl official and personal social media posts (especially Twitter) looking for stories

Communications and media continued

- 2. Photo and video content great photos can add enormously to your story, but remember you must obtain permission to use images of people appearing in photos or video before posting. Credit copyright holder in a caption if you post a photo/video taken by others
- Music avoid breaching copyright law by using royalty free music or obtaining a license. There are plenty of online sites where you can obtain royalty-free music
- Scientific results avoid scientific statements that pre-empt peer review. Where appropriate report scientific activities in terms of what was done, and what the aims were, but avoid speculation about likely conclusions
- Working with animals be sensible, do not post images showing people posing too close to animals, or apparently causing distress to animals
- 6. **Safety** we seek to promote BAS as a safe operator wherever we are working. Please avoid images that imply, or could be perceived as implying, unsafe practices (e.g. foreshortened images that appear to show people without appropriate protection close to cliffs)

Human Resources policies





BAS, NERC and UKRI have a series of policies that apply to the conduct of its staff. Whilst they are aimed directly at UKRI employees, they may also be taken to apply in spirit to contractors and visitors. Any person in serious breach of regulations will be removed from the Antarctic at the first opportunity, regardless of their affiliation, and the particulars handed on to their own employers for consideration.

These policies are detailed in UKRI Policy Notices on the UKRI intranet and are available on all ships and stations or from Human Resources in Cambridge. Before leaving, you should make sure you familiarise yourself with policies on:

- BAS Alcohol and Drugs Policy
- UKRI Health Promotion Policy
- UKRI and BAS Code of Conduct Policy
- UKRI Grievance, Harassment and Bullying Policy
- UKRI Managing Performance and Conduct Policy

Station Leaders and Masters are sworn in as magistrates for British Antarctic Territory (BAT). They also have ultimate responsibility and authority for all activities within their facility and associated areas. All personnel should be aware that whilst they are territorially outside the UK, UK law applies unless a specific alternative BAT statute is in force. Personnel may be prosecuted for any breach of the law as if they were in the UK and either extradited or referred to a higher court for trial.

Further information

The BAS public website offers a wide range of information on BAS activities and science. BAS staff both at Cambridge and on ships and stations have access to the BAS Digital Workspace (Intranet), which holds much practical guidance and links to the websites of BAS groups, services and resources.

Public site: www.bas.ac.uk

BAS Digital Workspace: https://nercacuk.sharepoint.com/sites/BASDigitalw

Details of BAS science can be found in the publication 'Polar Science for Planet Earth'. Copies are available on all ships and stations and on the BAS website.

BAS publications: www.bas.ac.uk/data/our-data/our-publications

The BAS Library forms part of the joint NERC Library Service, which includes the British Geological Survey and UK Centre for Ecology & Hydrology. The focus of the BAS collection is primarily scientific but includes general polar interest material. As well as the physical library at Cambridge, there are small collections on ship/stations, as well as e-journals and online resources. Information on access can be found in the library section of the Digital Workspace. Email enquiries and requests to baslib@bas.ac.uk, and search the joint library catalogue at: https://nerc.on.worldcat.org/discovery.

The BAS Archives Service preserves and makes accessible records created by BAS from the 1940s to the present day relating to our scientific, logistic and administrative activities. These support the scientific research needs of the organisation and contain information valuable to carrying out our current activities.

The Archives database is not currently available online, but can be accessed in the Archives Office, rooms 206-207. Archives staff can also provide information from the database remotely. Enquiries can be sent to: basarchives@bas.ac.uk

The Archives Service is also responsible for records management within BAS, including implementing the UKRI Records Management Policy, with the aim of ensuring effective storage, retrieval and disposal of both electronic and physical business records. The Archive Manager is the BAS Freedom of Information Officer and BAS Data Protection Lead.

The Polar Data Centre (PDC) is the UK National Antarctic Data Centre and provides data management support for NERCfunded polar scientists; this includes data and information services for operational support, science delivery and long-term data management. The PDC can support scientists in ensuring the secure transport of data from the Antarctic to BAS Cambridge and can provide a long-term home for UK polar data. By making data findable and accessible, PDC helps NERCfunded polar scientists comply with NERC data policy and Antarctic Treaty data obligations. BAS also holds collections of rocks, fossils, zoological specimens and a herbarium. Enquiries can be sent to PDCServiceDesk@bas.ac.uk.

Data and collections: www.bas.ac.uk/data/our-data

The Mapping and Geographic Information Centre (MAGIC) provides maps and other geospatial and remote sensing information to BAS staff and others working south with BAS.

Overview maps are provided at pre-deployment training. Details about published maps and online GIS resources are available at: https://www.bas.ac.uk/data/our-data/maps and https://www.bas.ac.uk/data/our-data/maps/online-mapping-resources.

Specific maps and geospatial data for fieldwork deployment and travel are coordinated through the Field Operations planning process.

Geospatial and remote-sensing support for science projects can be requested through the MAGIC Helpdesk (for BAS Staff), and *magic@bas.ac.uk* for external collaborators.

Further information continued



MAGIC also hosts the Antarctic Place-names Committee. Access to place names through a web-map and information on how to propose new names to support your work are available at: https://apc.antarctica.ac.uk.

The Information, Communications and Technology (ICT) group provides the computing and communications infrastructure for BAS; their wiki site provides essential information for new starters.

ICT wiki: http://basweb/its



Images: Top: Elephant seals on South Georgia. **Bottom:** Waiting to start unloading the ship during relief at Halley Research Station.

We welcome your feedback and comments on this document. These should be addressed to:

BAS Operations

British Antarctic Survey High Cross, Madingley Road Cambridge, CB3 0ET, UK Email: amyone@bas.ac.uk

For further information about BAS, please visit:

www.bas.ac.uk

Published by British Antarctic Survey
© UKRI-NERC 2022

Contact information

This page can be cut out and given to family or friends.

Email

Email is the best and most reliable way to contact your friends and family working for BAS. All BAS staff will get a BAS email account. Your contact should be able to provide you with this once they arrive on station. Most people have their own personal email address and this will also work but we would encourage you to use their BAS email address. Please do not send large email files as this can clog up the network.

Non-BAS staff will not be given a BAS account, and will need to use a web-based personal email account.

Phone

Your friends and family will be able to call you at the station or vessel you are working on, this will be a Cambridge number and they will be charged at a local call rate.

Mail

Mail for the Antarctic stations (Rothera, Halley, Bird Island and Signy) is only delivered during the Antarctic summer, between November and April. King Edward Point (KEP) can have mail delivered throughout the year but in the Antarctic winter deliveries will be very sporadic.

Ship itineraries will let you know when the ships are due to leave ports or call en route to the stations. Links to the latest itineraries can be found on the ship pages of the BAS website: https://www.bas.ac.uk/polar-operations/sites-and-facilities/facility/rrs-sir-david-attenborough

BAS recommends that you direct all mail to the Antarctic through the Falkland Islands using the address below:

Name and Station/Vessel British Antarctic Survey Port Stanley Falkland Islands FIQQ IZZ South Atlantic

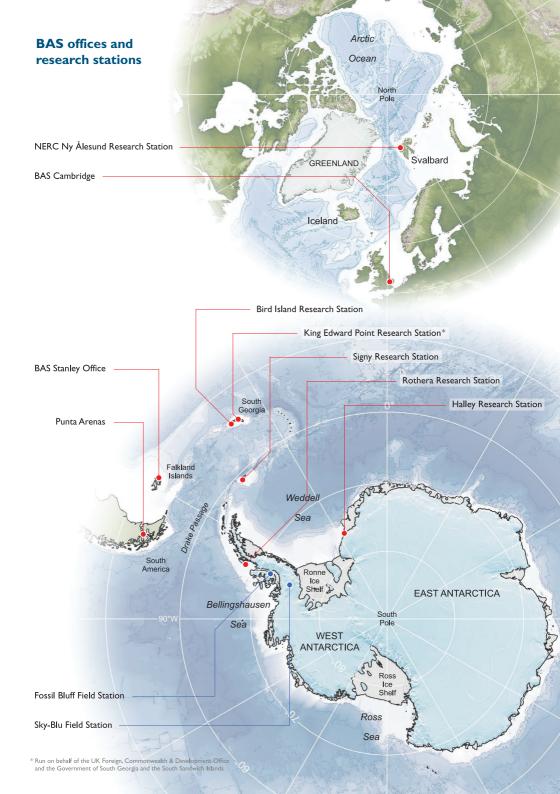
Human Resources Support

At whatever hour in any situation of domestic crisis or other emergency, do not hesitate to contact any member of the Human Resources team.


This can be done both during office hours and outside of office hours by dialling via British Antarctic Survey Reception on 01223 221400. A member of the HR team is on call 24/7, 365-days-a-year. Arrangements can be made for messages to be passed quickly over our communication systems with the stations and ships.















British Antarctic Survey (BAS), an institute of the Natural Environment Research Council (NERC), delivers and enables world-leading interdisciplinary research in the Polar Regions. Its skilled science and support staff based in Cambridge, Antarctica and the Arctic, work together to deliver research that uses the Polar Regions to advance our understanding of Earth as a sustainable planet. Through its extensive logistic capability and know-how BAS facilitates access for the British and international science community to the UK polar research operation. Numerous national and international collaborations, combined with an excellent infrastructure help sustain a world-leading position for the UK in Antarctic affairs.

NERC is part of UK Research and Innovation www.ukri.org

www.bas.ac.uk



